AQUABRASS

SPECS AT LARGE

Overall spout projection: 10 1/4" CC spout projection: 8 3/8" Total faucet height: 43 3/8" Flow rate: (tub filler) 10 gpm Flow rate: (handshower) 2.5 gpm

wallmount cradle tub filler with handshower and floor risers

regency 738

FEATURES

Solid brass construction Cascading water flow Lever diverter valve Handshower with 5' brass hose 3/4" NPT connection

Floor risers Solid brass construction 1 pair 3/4m x 1/2m

FINISHES

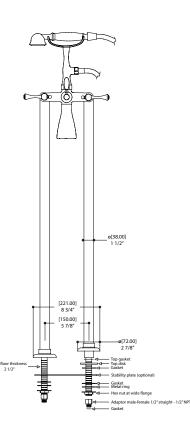
Standard Polished Chrome (pc) Brushed Nickel (bn) Electro Black (ebk) Brushed Gold (bg)

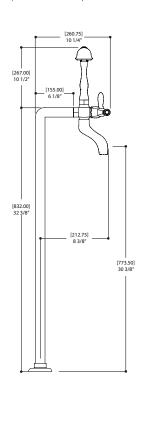
Custom finishes available (ask your local Aquabrass authorized dealer for details)

WARRANTY

Residential: Limited lifetime warranty to original purchaser

Commercial: Two years warranty (Complete warranty available at www.aquabrass.com/warranty)

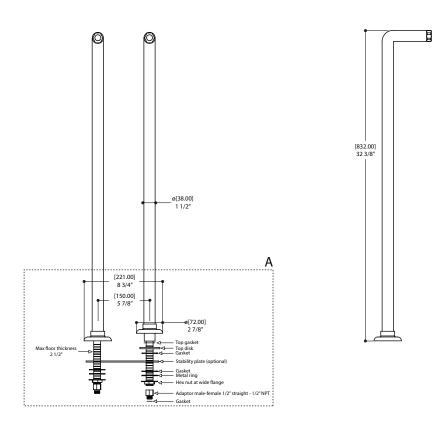




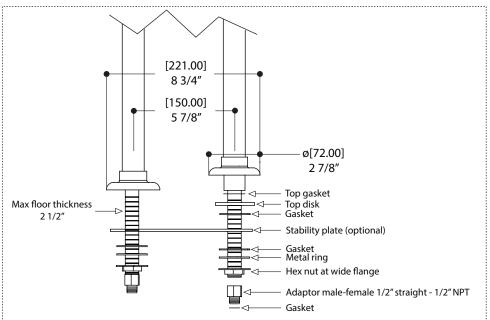
Aquabrass cannot be held responsible for any technical or typographical errors or omissions contained within this document and reserves the right to make changes without prior notice.

AQUABRASS

regency 7386 wallmount cradle tub filler with handshower and floor risers



DETAIL A



Aquabrass cannot be held responsible for any technical or typographical errors or omissions contained within this document and reserves the right to make changes without prior notice.