AQUABRASS

egency 730

wallmount cradle tub filler with handshower



SPECS AT LARGE

CC spout projection: 6" Total height: 10 7/8"

Overall spout projection: 6 5/8" Flow rate tub filler: 10 gpm Flow rate handshower: 2.5 gpm Mounting hole: 13/8"



Solid brass construction Cascading water flow Lever diverter valve Single spray handshower 5' brass hose 3/4" NPT female connection

FINISHES

Standard Polished Chrome (pc) Brushed Nickel (bn) Electro Black (ebk) Brushed Gold (bg)

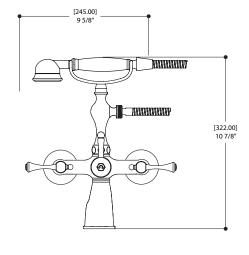
Custom finishes available (ask your local Aquabrass authorized dealer for details)

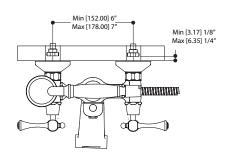
WARRANTY

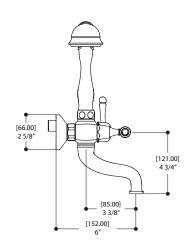
Residential: Limited lifetime warranty to original purchaser

Commercial: Two years warranty

(Complete warranty available at www.aquabrass.com/warranty)







Aquabrass cannot be held responsible for any technical or typographical errors or omissions contained within this document and reserves the right to make changes without prior notice.